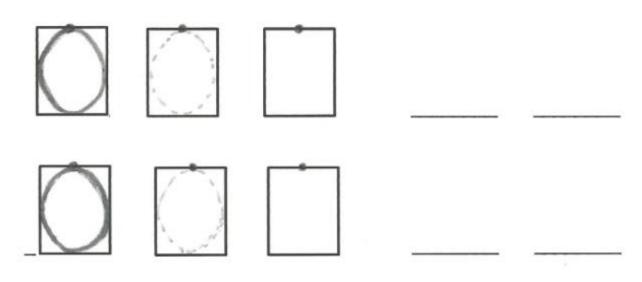
Name

Date _____

Insert the template into your personal white board. Practice with your dry erase marker. When you are ready, write in pencil on the paper.



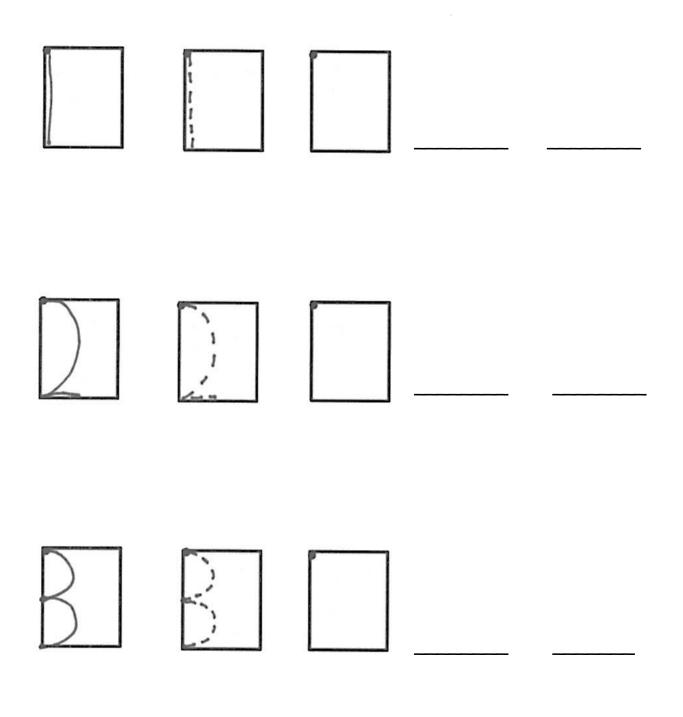


Lesson 12: Date: Understand the meaning of zero. Write the numeral 0. 6/19/13





Insert this page into your personal white boards. Practice. When you are ready, write your numbers in pencil on the paper.



COMMON Let CORE Da

Lesson 13: Date:

Order and write numerals 0–3 to answer *how many* questions. 6/19/13

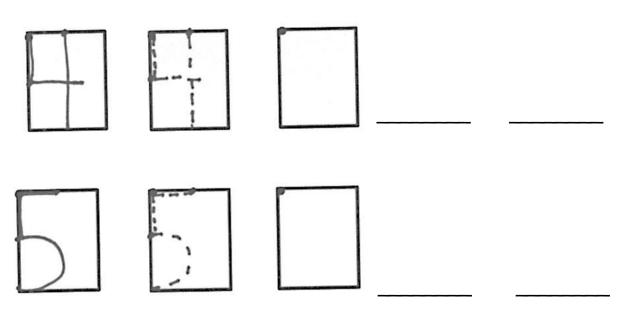





Name _____

Date _____

Insert the template into your personal white board. Practice with your dry erase marker. When you are ready, write in pencil on the paper.



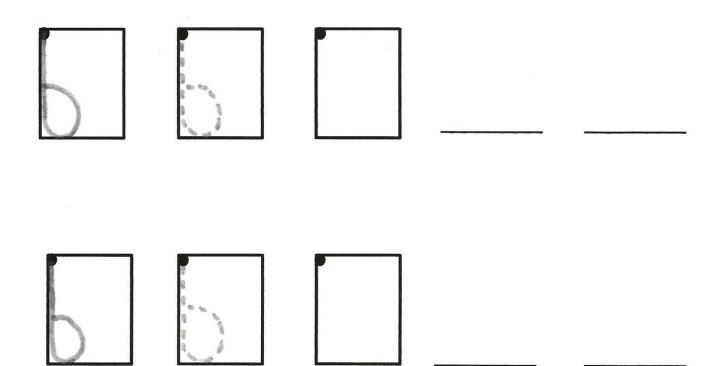
Write the missing numbers:





Date

Insert this page into your personal whiteboards. Practice. When you are ready, write your numbers in pencil on the paper.





Lesson 18:

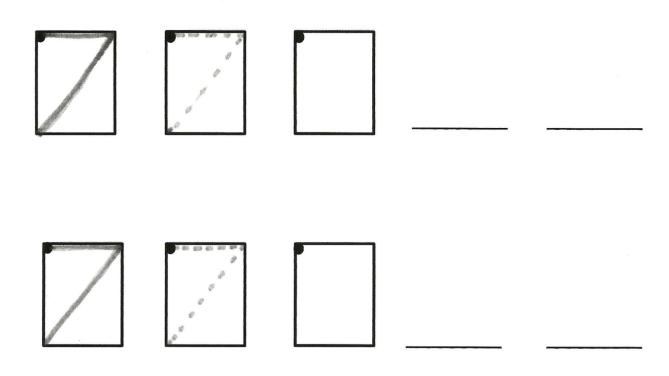
Count 4-6 objects in circular and scattered configurations. Count 6 items from out of a larger set. Write numerals 1–6 in order. 6/19/13





Name_____Date_____

Insert this page into your personal whiteboards. Practice. When you are ready, write your numbers in pencil on the paper.





Lesson 20:

Date:

Reason about sets of 7 varied objects in circular and scattered configurations. Find a path through the scattered configuration. Write numeral 7. Ask, "How is your seven different than mine?" 6/19/13

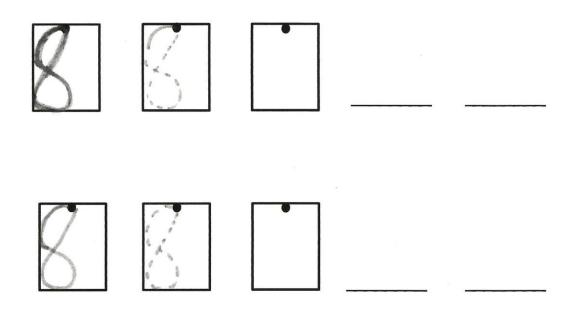




This work is licensed under a <u>Creative Commons Attribution-NonCommercial-ShareAlike 3.0 Unported License.</u>


Date _____

Insert this page into your personal white boards. Practice. When you are ready, write your numbers in pencil on the paper.



Color 8 happy faces with your marker.

Circle a different group of 8 happy faces.





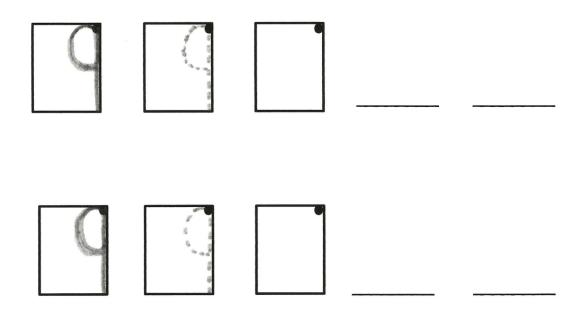
Arrange and strategize to count 8 beans in circular (around a cup) and scattered configurations. Write numeral 8. Find a path through the scatter set and compare paths with a partner. 6/19/13






Date _____

Insert this page into your personal white boards. Practice. When you are ready, use your pencil to write the numbers on the paper.



Color 9 happy faces with your marker.

Circle a different group of 9 happy faces.





Lesson 24:

Date:

Strategize to count 9 objects in circular and scattered configurations printed on paper. Write numeral 9. Represent a path through the scatter count with pencil. Number each object. 6/19/13



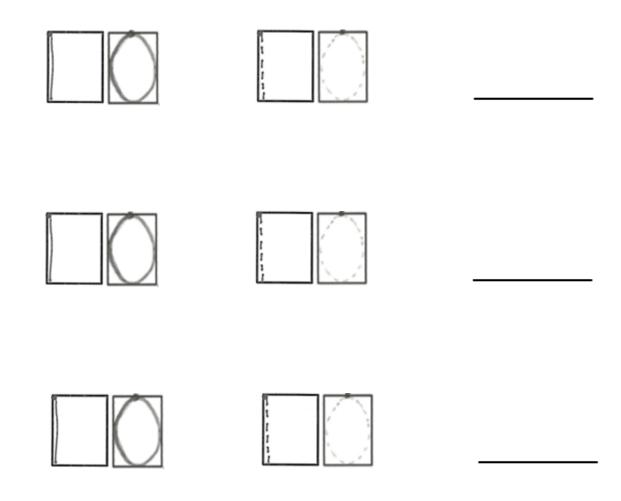
1.F.16



Name

Date _____

Insert this page into your personal white boards. Practice. When you are ready, write your numbers in pencil on the paper.





Lesson 26:

Count 10 objects in linear and array configurations (5 and 5). Match with numeral 10. Place on the 5-group dot mat. Dialogue about 9 and 10 on the mat. Write numeral 10. 6/19/13





This work is licensed under a Creative Commons Attribution-NonCommercial-ShareAlike 3.0 Unported License.